Quality Management

- Part 2

Overview

Welcome Back! Quality Management Part 1 covered:

Inspection Routing Steps

Inspections

NCRs

CARs

Process Docs

A weird Twilight Zone reference

Overview

Receiving Inspections

Locked & Expired Floor Inventory

Tool Management

ECOs

Quality Alerts

Receiving Inspections

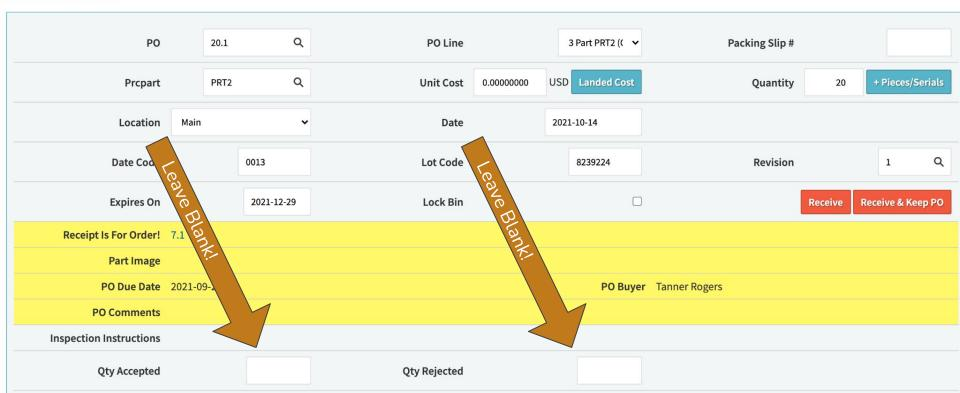
Receiving parts may be inspected at time of receipt, or at a later time.

"set received parts to pending" is a configuration that allows the user to shift inspection from the receiving clerk to the inspection employee.

The parts received but not inspected get 'locked'. Meaning, they are displayed in inventory, but not pickable/usable for orders.

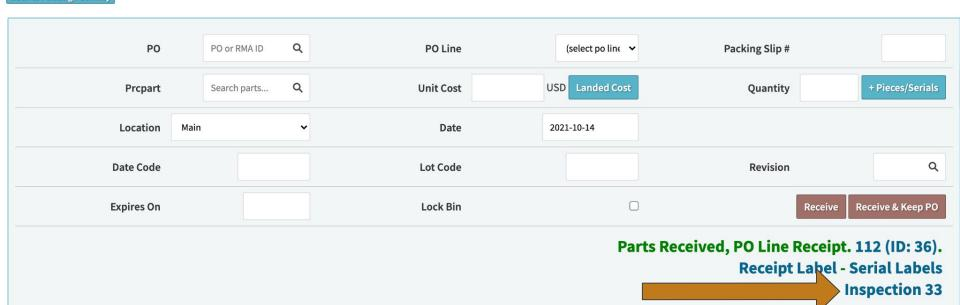
Receive Parts

Back to Pending Put Away



Receive Parts

Back to Pending Put Away



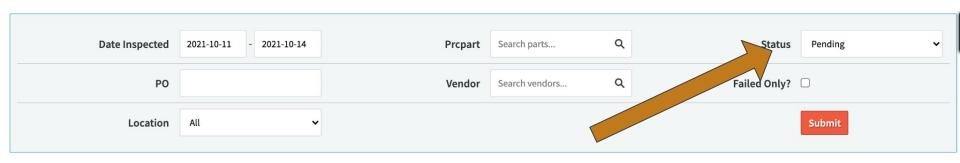


PO Q PO or RMA ID PO Line (select po lin€ ✓ Packing Slip# **Prcpart** Search parts... Q **Unit Cost** USD Landed Cost Quantity Location Main Date 2021-10-14 Q Revision **Date Code** Lot Code Receive & Keep PO Lock Bin **Expires On** Receive

Parts Received, PO Line Receipt. 112 (ID: 36).

Receipt Label - Serial Labels
Inspection 33

Incoming Inspections



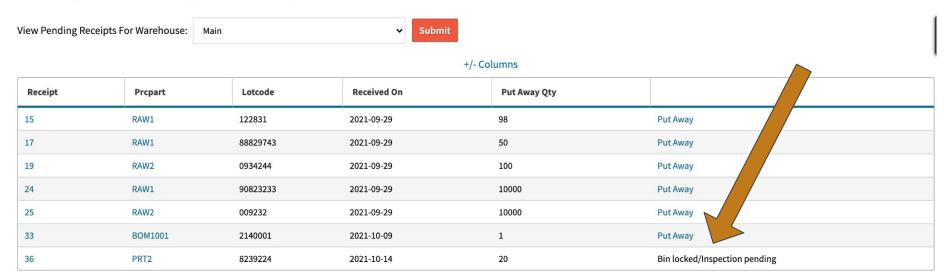
Displaying 1 - 1 of 1 Export +/- Columns

Inspection	Loc	PO	Line	Vendor	Vendor#	Prcpart	Qty Inspected	Qty Passed	Qty Failed	Inspected On	Status
33	MN	20.1	3	Digi Key	4	PRT2	20	0	0	2021-10-14	Pending

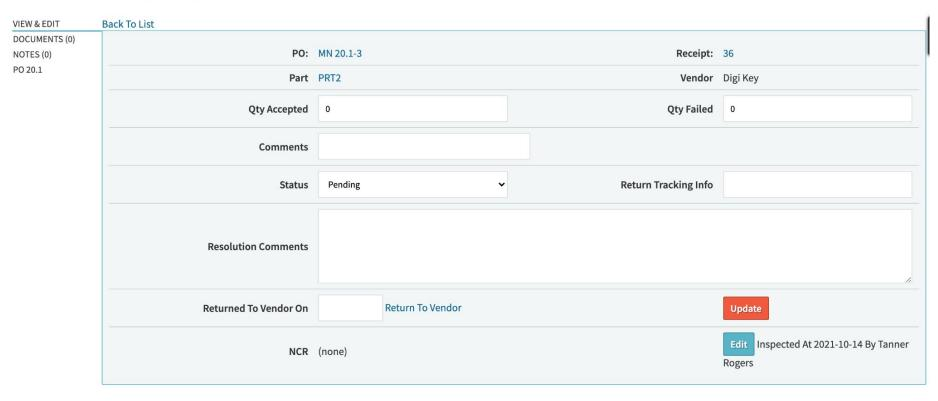
Displaying 1 - 1 of 1 Export +/- Columns

WAREHOUSE SPEC	CIFIC DATA FOR MN - I	MAIN Z			Warehou	use Transfer	Vendor Return
Avg Cost	\$2.00						
Cost For Loc	\$2.00	Resale For Loc		MOQ			(1)
QОН	9950	QR	259	Qty Avail			9691
Q00	0	Total Backlog	217	Activity End Qty			9676
Std Cost		Lead Time (in week	s)		0		
Commodity Code		ABC Code		Country of Origin			
Tariff (HTS)		Purchasing MOQ		Purchasing Std Pac	kage		
Last Updated	N/A	Last Counted	N/A	ROP			0
Primary Bin	A-12-2						
Part Bin Data							
Bin	Receipt	Date	Total Bin Qty	Date Code	Lot Code	Revision	Expand All
A-12-2 (History)	2- (label) (Move)	•	9930		889023423		Edit
			2	Picked on 13.1 Line: 1	- Unpick		
Bin Cost 1	\$2.00	Actual Shelf Qty	9928	(Reason C ∨	Reason Comment	s	Set Qty/Cost
NEW (History) LOCKED	112-101421 (label) (Move)	2021-10-14	20	0013	8239224	1	Edit
Bin Cost (i)	\$0.00	Actual Shelf Qty	20	(Reason C 💙	Reason Comment	s	Set Qty/Cost


Receipts Pending Put Away

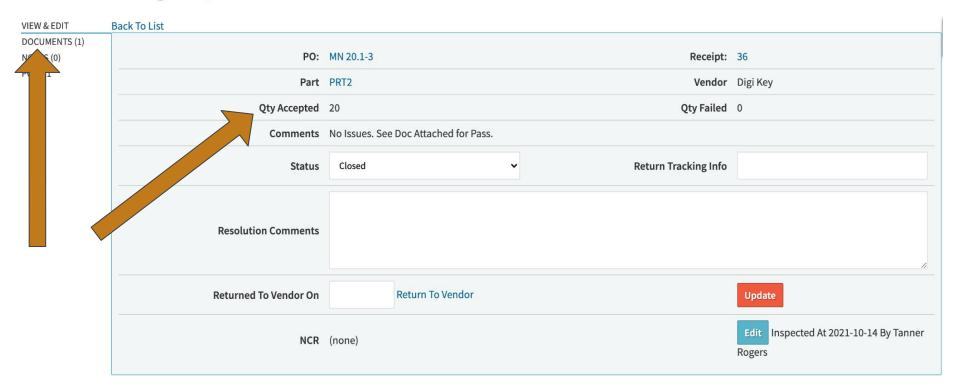


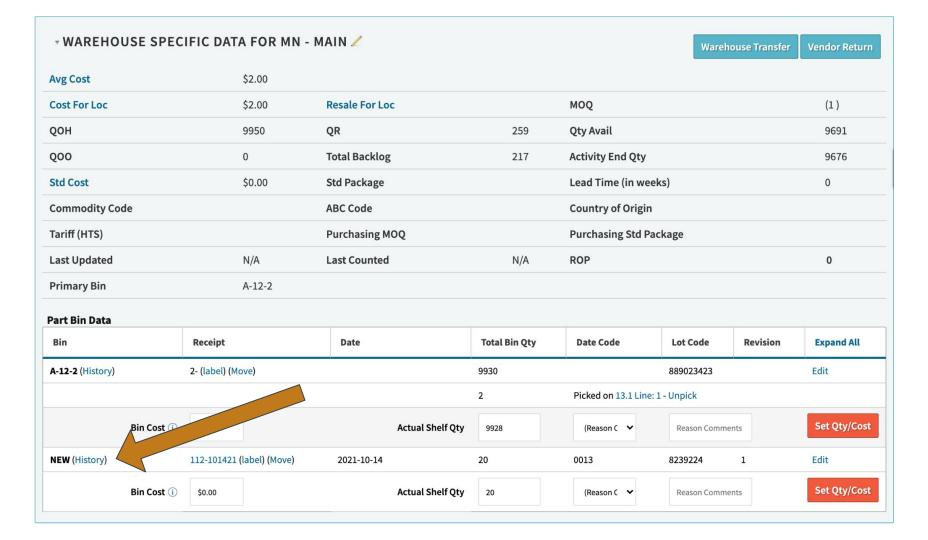
Edit Incoming Inspection 33



Edit Incoming Inspection 33







Receipts Pending Put Away

View Pending Receipts For Wa	arehouse: Main	•	Submit		
			+/- Columns		
Receipt	Prcpart	Lotcode	Received On	Put Away Qty	
15	RAW1	122831	2021-09-29	98	Put Away
17	RAW1	88829743	2021-09-29	50	Put Away
19	RAW2	0934244	2021-09-29	100	Put Away
24	RAW1	90823233	2021-09-29	10000	Put Away
25	RAW2	009232	2021-09-29	10000	Put Away
33	BOM1001	2140001	2021-10-09	1	Put At
36	PRT2	8239224	2021-10-14	20	Put Away

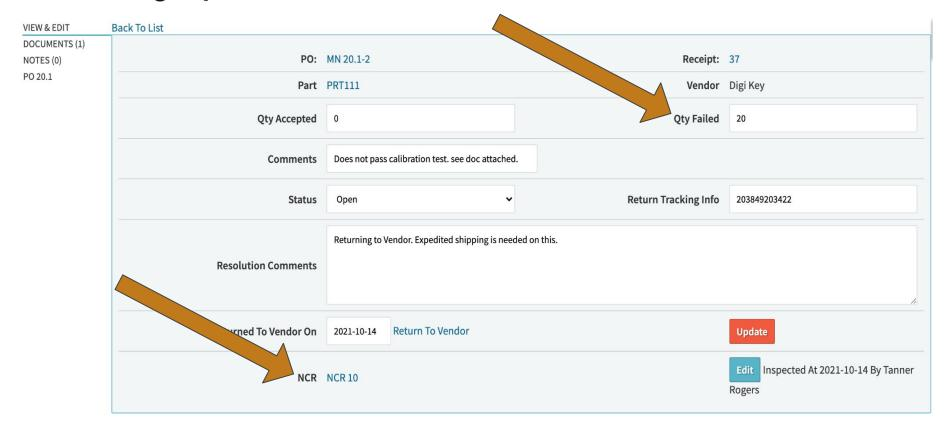
Receiving Inspections -Failure?

Create an NCR

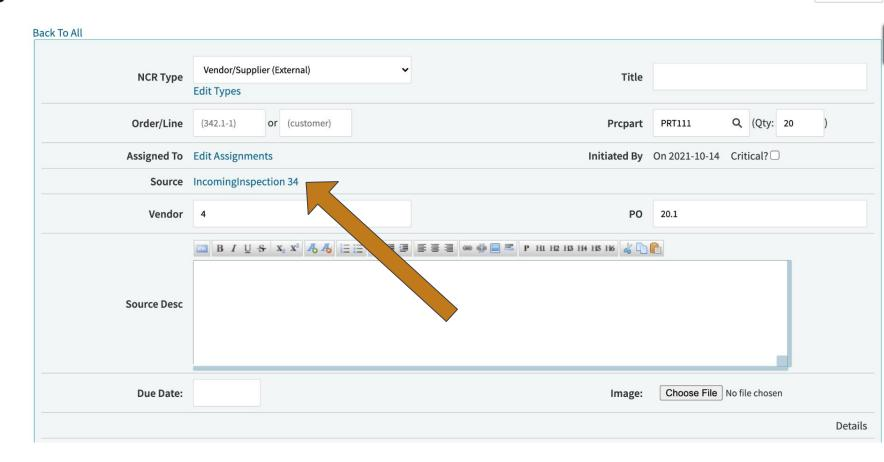
- Config: create_ncr_from_failed_inspection

Return to Vendor

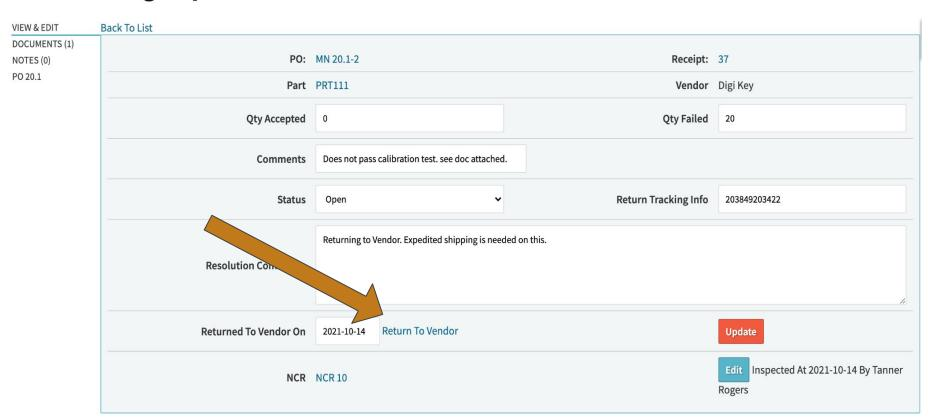
Edit Incoming Inspection 34



VIEW NCR DOCUMENTS (0) NOTES (0) HISTORY



Edit Incoming Inspection 34



Part PRT111

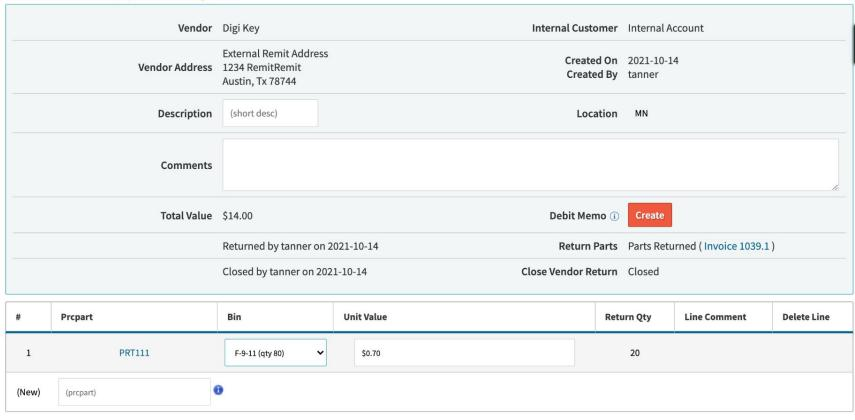
VIEW Vendor Return From Location: MN **EDIT** REVISIONS BOM USE (2) Return To Vendor Digi Key PRICE/COST + **Available Bin Qty** Bin Receipt Date **Return Qty** SALES+ PURCHASING + ACTIVITY + F-9-11 47-092921 2021-09-29 80 QUALITY+ MAINT + 47-092921 2021-09-29 20 B-10-34 DOCUMENTS (0) NOTES (0) NEW 20 121-101421 2021-10-14 20

Vendor Return 2

EDIT
PACKING SLIP
ORDER MN1039.1
INVOICE 1039.1
DOCUMENTS (0)
NOTES (0)

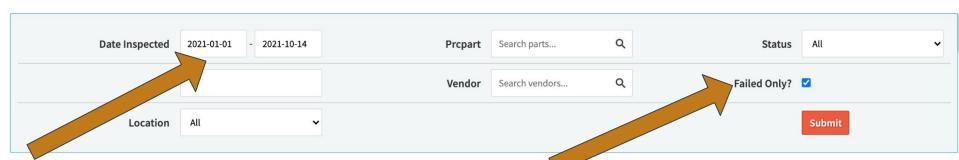
Back To All Vendor Returns

Vendor Return Closed, Updates Will Be Ignored



Receiving Inspections -Reporting!

Incoming Inspections



CLICK 'SUBMIT' TO VIEW RESULTS

Receiving Inspections

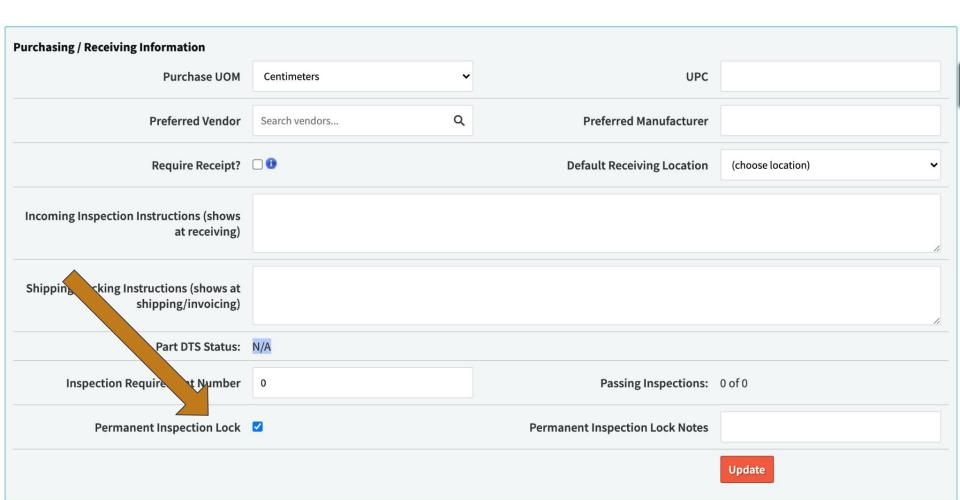
- Per Part?

Great feature! But what if I want to do that per part?

Disable 'set received parts to pending'

Enable 'DTS - Enable Dock To Stock Mode'

- There are a few pairing configs with DTS, ignore them.



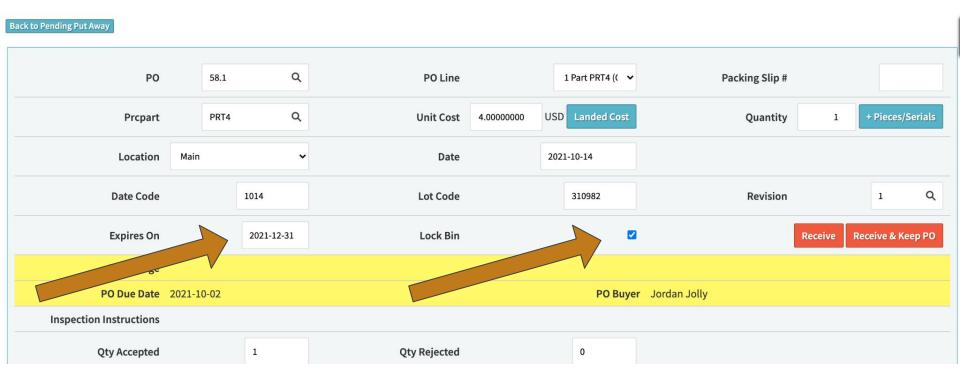
Receiving Inspections -Questions?

Locked & Expired Floor Inventory

When receiving inventory, you can set the expiration date as well as 'manually' locking inventory to a bin.

Notably, manually locking inventory still allows users to put it away, but it won't be available to pick on work orders or sales orders.

Receive Parts



Locked & Expired Floor InventoryReporting

Parts > Lists > List by Bin

Filter by 'Expired' date range

Filter by 'Locked/Unlocked'

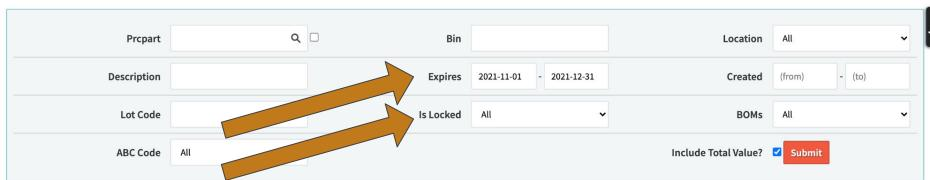
Part List By Bin



Displaying 1 - 3 of 3 Export +/- Columns

PRC	Part	Prcpart	Receipt	Bin	Loc	Bin Qty	иом	Bin Cost	Bin Ext Value	Pick Qty	Shelf Qty	Expires On	Lot Code	Info
PRT	1	PRT1	70	A-1-3	MN	1	Meters	\$1.00	\$1.00	0	1	2021-10-04	336427	0
PRT	1	PRT1	1	Short Length	MN	4000	Meters	\$1.00	\$4,000.00	0	4000	2021-10-05		0
PRT	1	PRT1	59	A-1-2	MN	25	Meters	\$1.00	\$25.00	0	25	2021-10-12	999812	0
									\$4,026.00					

Part List By Bin



Displaying 1 - 6 of 6	Export	+/- Columns
-----------------------	--------	-------------

PRC	Part	Prcpart	Receipt	Bin	Loc	Bin Qty	иом	Bin Cost	Bin Ext Value	Pick Qty	Shelf Qty	Expires On	Lot Code	Info
RAW	1	RAW1	66	NEW-3	MN	10000		\$0.56	\$5,600.00	0	10000	2021-11-06	90823233	0
PRT	2	PRT2	112	NEW	MN	20		\$0.00	\$0.00	0	20	2021-12-29	8239224	0
PRT	33	PRT33	18	A-12-18	MN	6000		\$1.33	\$7,980.00	5	5995	2021-12-30	123123	0
PRT	33	PRT33	18	A-12-18-1	MN	39		\$1.33	\$51.87	5	34	2021-12-30	12314121	0
PRT	1	PRT1	84	A-1-4	MN	10	Meters	\$0.10	\$1.00	0	10	2021-12-31	234832	0
SUB	500	SUB500	122	NEW	MN	10		\$2.00	\$20.00	0	10	2021-12-31	0398204	0
									\$13,652.87					

Part PRT33

Flouride Solution

EDIT REVISIONS BOM USE (1)

VIEW

PRICE/COST +

SALES +

PURCHASING +

ACTIVITY +

QUALITY+

MAINT +

DOCUMENTS (0) NOTES (0)

Toggle Waterfall

WATERFALL FOR LOCATION MN Entries will appear in the list below for each instance they are used in a ROM on that order

Order	Customer	Qty Need	Piece	Picked	Entry Date	Work Start Date	Date	Projected QOH	РО	Supplier	Qty Gain	Piece
							Starting	7039				,
				10			Picked	10				
27.1-7	Schrute Farms (5)	660	0	0	2021-09-29	2021-09-29	2021-09-29	6369.00				
1015.1-1	Vance Refrigera (3)	10	0	10	2021-10-05	2021-10-05	2021-10-05	6369.00				
1020.1-1	OxEon Energy, L (27)	1	0	0	2021-10-08	2021-10-08	2021-10-08	6388.00	65.1-1	Master Distributor (2)	+ 20	0
(expiring bin)	(A-12-18)(A-12-18-1)	(5995) (34)			2021-12-30		2021-12-30	359.00				

Locked & Expired Floor Inventory

- Questions?

Tool Management

Creating Tools

Maintenance Schedule

Linking Tools to Parts

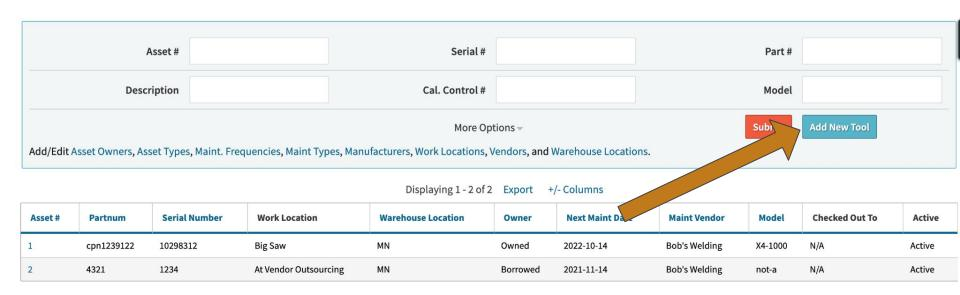
Check In & Check Out



Tool Management

- Create a Tool!

Tool List



Tool ManagementCreate a Tool!

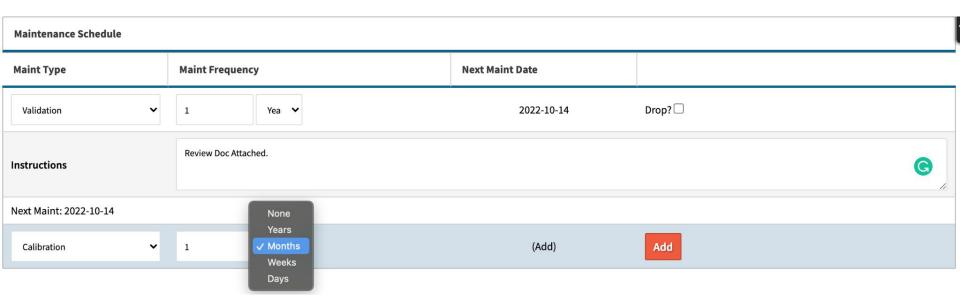
Tool: 1

Rack To Tool List

VIEW	Back To Tool List				
CHECK IN/OUT EDIT	Tool Attributes				
PERFORM MAINTENANCE	Serial#	10298312	Part #	cpn1239122	
PARTS/EQUIVALENTS	Description	Trim Saw	Model #	X4-1000	
LABEL DOCUMENTS (0)	PO #	20.1	PO Line	1	
NOTES (0)	Value	2000	Cal Value	1.95600000	
	Box or Bin	A-11-10	Cal Control #	77	
	Work Location	Big Saw	ID Of Replacement	0	
	Туре	Trim Saw	Maint User		
	Manufacturer	Craftsman	Maintained By (vendor)	Bob's Welding	
	Owner	Owned	Acquired On	2021-08-02	
	Last Maint		Next Maint/Cal Date	2022-10-14	
	Notes		Picture		
	Warehouse Location	MN			

Tool Management

- Maintenance Schedule



ORDERS ▼ QUALITY ▼ PART ▼ KITAUDIT ▼ MGMT ▼ TOOLS ▼ SCHEDULING ▼ TOOLS NEEDING MAINT Tool: 1 TOOL CHECK IN/OUT HISTORY TOOL ON-TIME MAINT OVERVIEW VIEW Back To Tool TOOL ON-TIME MAINT DETAILS CHECK IN/OUT putes TOOL EQUIVALENTS **EDIT** PERFORM Serial# 10298312 Part # cpn1239122 MAINTENANCE PARTS/EQUIVALENTS Trim Saw Model# Description X4-1000 LABEL 20.1 PO Line PO# 1 DOCUMENTS (0) NOTES (0) Value 2000 Cal Value 1.95600000 Box or Bin A-11-10 Cal Control # 77 **Work Location** Big Saw **ID Of Replacement** 0 Type Trim Saw **Maint User** Manufacturer Craftsman Maintained By (vendor) **Bob's Welding Acquired On** Owner Owned 2021-08-02 **Last Maint** Next Maint/Cal Date 2022-10-14 Picture Notes **Warehouse Location** MN



At the bottom of the Tool Edit screen, you'll see the 'Parts Needing This Tool'. Add parts (raw material, finished goods, sub assemblies) to display on work orders where the part is used.

PARTS NEEDING THIS TOOL

BOM1000	Add	
BOM1001		×
BOM1000		×

Tool ManagementLinking Tools To Parts

Workorder (Build): 27.1 Line: 7 name





Tool Management - Check Out

Tool: 2

VIEW
CHECK IN/OUT
EDIT
PERFORM
MAINTENANCE
PARTS/EQUIVALENTS
LABEL
DOCUMENTS (0)
NOTES (0)

Check Out		
Check Out To:	justin	•
Clerk:	Tanner Rogers	
To Location:	Location D	•
	(describe other location)	
Order:	20.1-1	
	Check Tool Out	




Tool Management - Check In

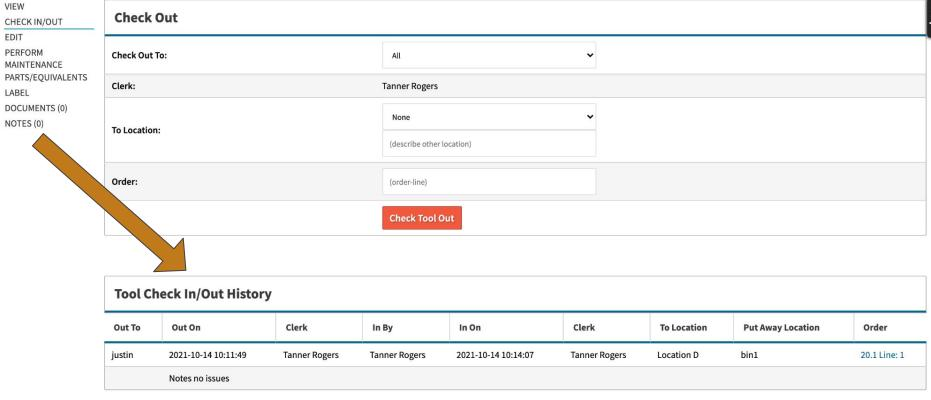
Tool: 2

VIEW
CHECK IN/OUT
EDIT
PERFORM
MAINTENANCE
PARTS/EQUIVALENTS
LABEL
DOCUMENTS (0)
NOTES (0)

Check In						
Out To	Out On	Check Out Clerk	To Location	Order		
justin	2021-10-14 10:11:49	Tanner Rogers	Location D	20.1 Line: 1 (Wkcnter:)		
Check In By:	Tanner Rogers	•				
Put Away To:	bin1	v				
Notes:	no issues					
	Put Tool Away					

Tool: 2





Tool Management

- Questions?

ECOs

Initial Process for Creation

BOM Management

Assignment of Tasks

Workflow

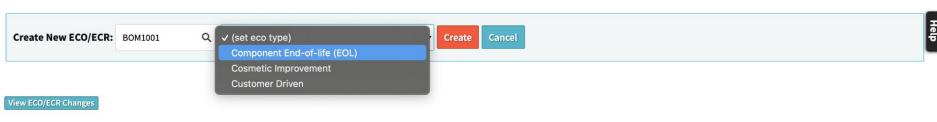


- Creation

Production>Orders> ECO / ECR

- ECOType is a data maintenance table

ECO/ECR

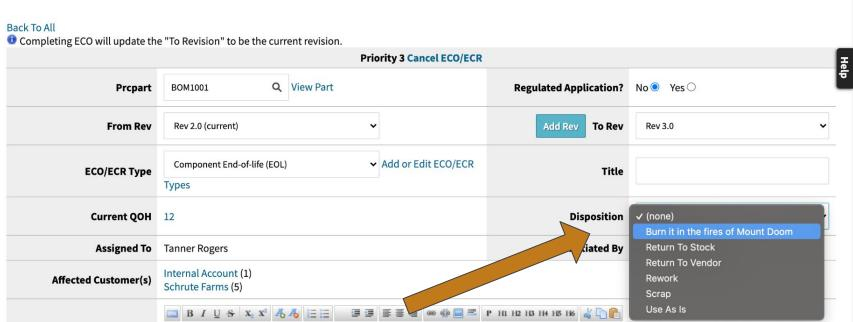


ECO/ECR 2

EDIT

HISTORY

DOCUMENTS (0) NOTES (0)



ECO/ECR Initiator: Tanner Rogers

ECOs

- BOM Management

When changing Revs, the biggest impact is the BOM. What components/quantities change and how does that impact open orders?

How should I intervene?

BOM CHANGES

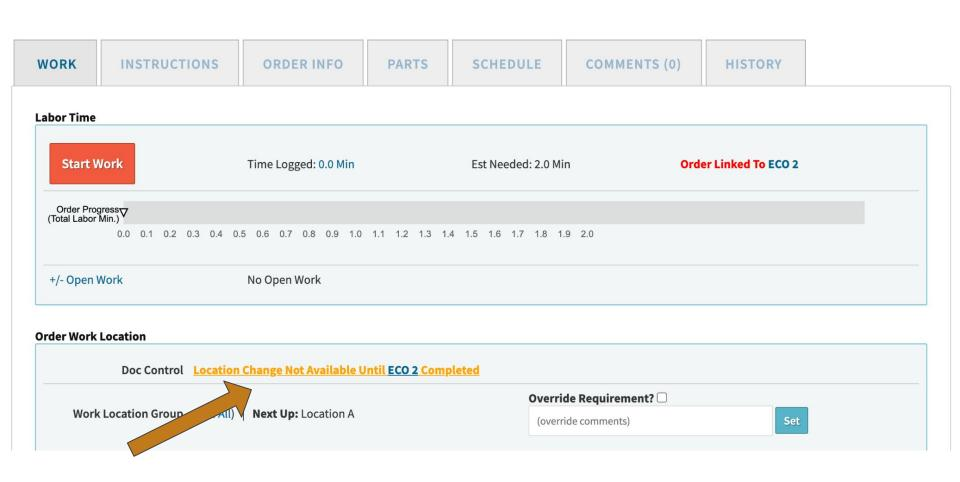
From Revision BOM (Edit)		To Revision BOM (Rev Rev 3	To Revision BOM (Rev Rev 3.0) (Edit)	
Prcpart	Qty	Prcpart	New Qty	
7:PRT1	1	7:PRT1	1	
:	0	8:PRT3	1	

OPEN QUOTES FOR THIS PART

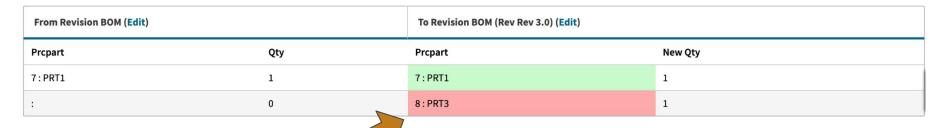
Quote	Customer	Revision
-------	----------	----------

OPEN ORDERS FOR THIS PART

Order	Customer	Revision	Location	Frozen Pending ECO/ECR?	Rev Roll	Set By
				Check All?	Check All?	Update
17.1 Line: 1	Internal Account (1)	Rev 2.0	Shipping	Tie To ECO/ECR?: □	Unreleased Orders only!	
17.1 Line: 2	Internal Account (1)	Rev 2.0	Inspection	Tie To ECO/ECR?: □	Unreleased Orders only!	
27.1 Line: 7	Schrute Farms (5)	Rev 2.0	Doc Contro	Tie To ECO/ECR?: ✓	Rev Roll?	Set By Tanner Rogers On 2021-10-14
				Check All?		Update



BOM CHANGES



OPEN QUOTES FOR THIS PART

Quote	Customer	Revision
-------	----------	----------

OPEN ORDERS FOR THIS PART

Order	Customer	Revision	Location	Frozen Pending ECO/ECR?	Rev Roll	Set By
				Check All?	Check All?	Update
17.1 Line: 1	Internal Account (1)	Rev 2.0	Shipping	Tie To ECO/ECR?: □	Unreleased Orders only!	
17.1 Line: 2	Internal Account (1)	Rev 2.0	Inspection	Tie To ECO/ECR?: □	Unreleased Orders only!	
27.1 Line: 7	Schrute Farms (5)	Rev 2.0	Doc Control	Tie To ECO/ECR?: ✓	Rev Roll?	Set By Tanner Rogers On 2021-10-14
				Check All?		Update



- BOM Management

RESPONSIBILITIES AND REQUIREMENTS

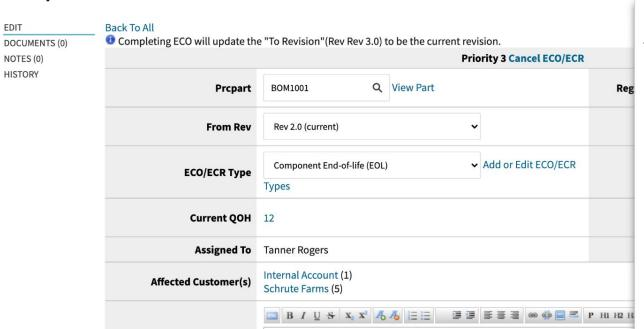
Required?	Task	Ownership	Completed On
	BOM Changes	justin	
	Labor Minutes	taylor	
	Cost Impact Notification		
	Item Master	brent	

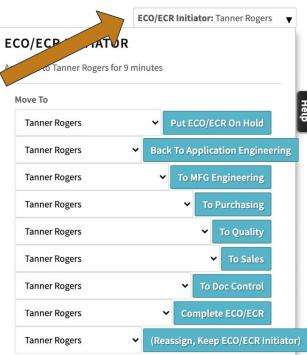
ECOs - Workflow

ECO/ECR 2

EDIT

HISTORY





ECOs

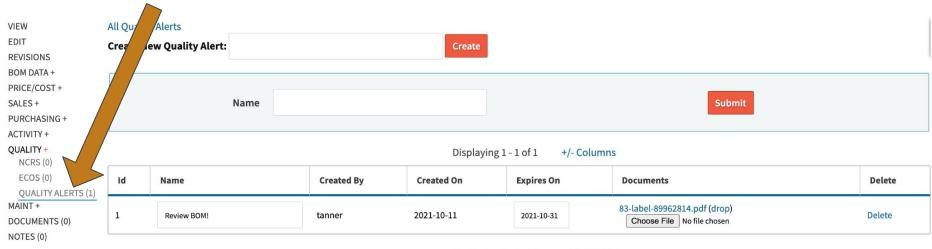
- Questions?

Quality Alerts

On a part record, you can add a Quality Alert to display on work orders, packing slips, labor plans, and other custom docs.

Quality Alerts

BOM1001



Displaying 1 - 1 of 1

+/- Columns

Update

Workorder 27.1 Line: 7 name

Order Progress
(Total Labor Min.)

+/- Open Work

0.2

0.6 0.8

1.6 1.8

No Open Work

WORKORDER

OVERVIEW
INVOICE/SHIP
HISTORY
PICK PARTS
DEKIT PARTS
MAINT/ETC +
SERIALS
INSPECTIONS
OUTSOURCE PO
TOOLS (1)
DOCUMENTS



Workorder 27.1 Line: 7 name

Order Progress
(Total Labor Min.)

+/- Open Work

0.2

0.6 0.8

1.6 1.8

No Open Work

WORKORDER

OVERVIEW
INVOICE/SHIP
HISTORY
PICK PARTS
DEKIT PARTS
MAINT/ETC +
SERIALS
INSPECTIONS
OUTSOURCE PO
TOOLS (1)
DOCUMENTS



Quality Management

- Final Questions?