Mobile Warehouse, Scanning, Barcodes, Oh My!

Overview

Receiving

Put Away

Picking & Kitting

Time Tracking on Jobs

Kiosk Mode!

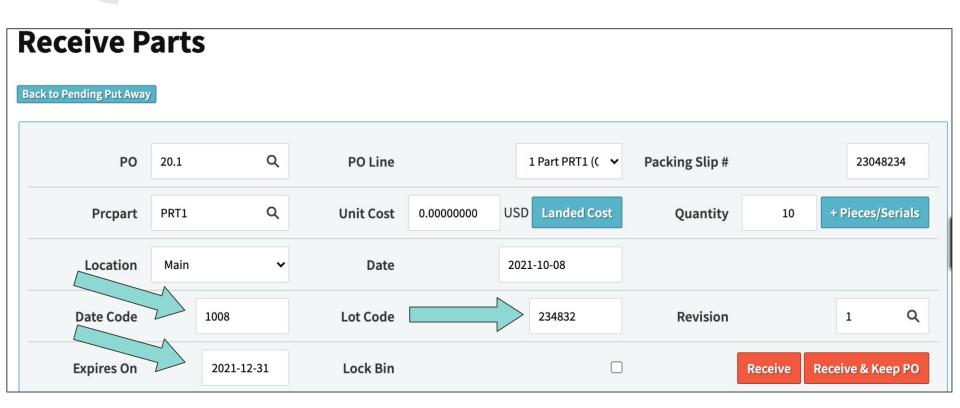
Generic Barcode Scan

Receiving

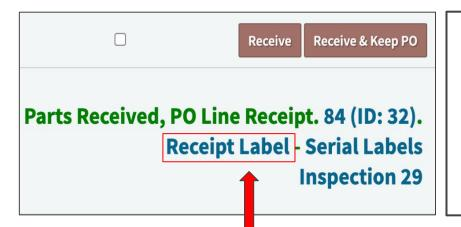
Warehouse Receiving and Data Entry

- Date Code
- Lot Code
- Expiration





Receiving - Print Labels



Prcpart: PRT33 Revision: 1

Part Desc: Flouride Solution

Receipt Code: 18

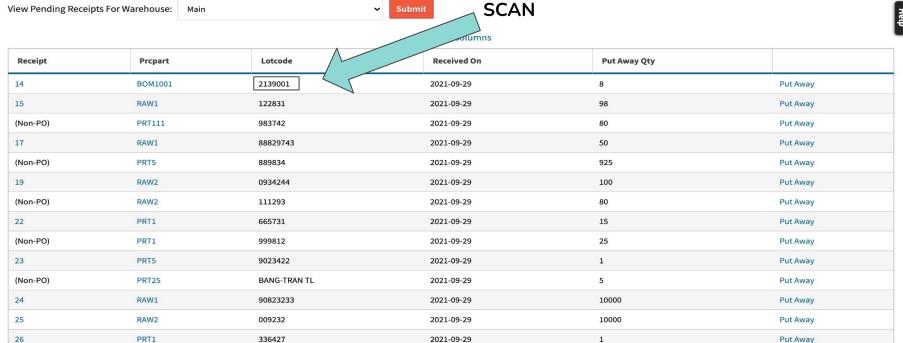
Date Code 09-28 Lot Code 123123

Receipt Created On: N/A

Expires On: 2021-12-30T00:00:00

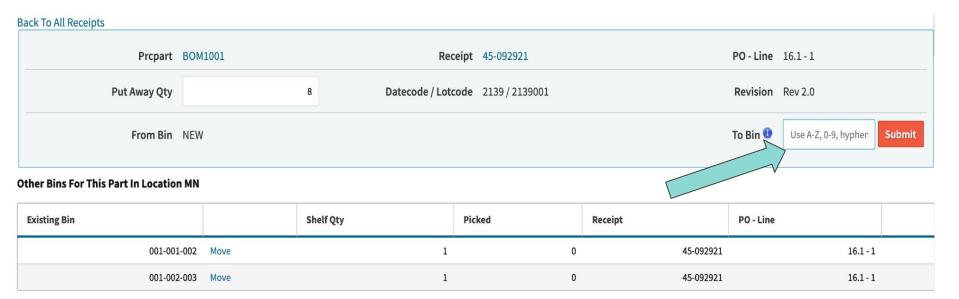
Put Away

Receipts Pending Put Away





Receipt Put Away: 45-092921



Put Away

Receipt Put Away: 45-092921



Put Away

Receipts Pending Put Away

1 Information: Receipt 45-092921 Put Away Into Bin 001-003-009

View Pending Receipts For Warehouse: Main Submit

+/- Columns

Receipt	Prcpart	Lotcode	Received On	Put Away Qty	
15	RAW1	122831	2021-09-29	98	Put Away
(Non-PO)	PRT111	983742	2021-09-29	80	Put Away
17	RAW1	88829743	2021-09-29	50	Put Away
(Non-PO)	PRT5	889834	2021-09-29	925	Put Away
19	RAW2	0934244	2021-09-29	100	Put Away
(Non-PO)	RAW2	111293	2021-09-29	80	Put Away
22	PRT1	665731	2021-09-29	15	Put Away
(Non-PO)	PRT1	999812	2021-09-29	25	Put Away
23	PRT5	9023422	2021-09-29	1	Put Away
(Non-PO)	PRT25	BANG-TRAN TL	2021-09-29	5	Put Away
24	RAW1	90823233	2021-09-29	10000	Put Away
25	RAW2	009232	2021-09-29	10000	Put Away
26	PRT1	336427	2021-09-29	1	Put Away



Put Away - Bin Barcodes

SALES PARTS PURCHASING



≡

Q

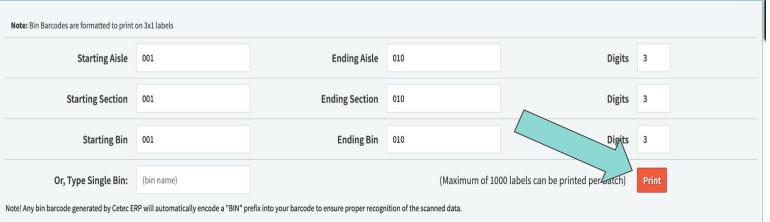
WAREHOUSE ACCOUNTING PRODUCTION ADMIN

RECEIVING ▼ RELEASE TO PICK ▼ CYCLE COUNT ▼ BARCODES ▼

Bin: 001-001-002

Print Bin Labels

CETEC ERP







Bin: 001-001-005

Receiving & Put Away - Questions?

Receiving Best Practices?

Put Away Best Practices?

Picking & Kitting

Precursor: Warehouse > Releasing

Best Practice:

Filter release report based on 'date window'

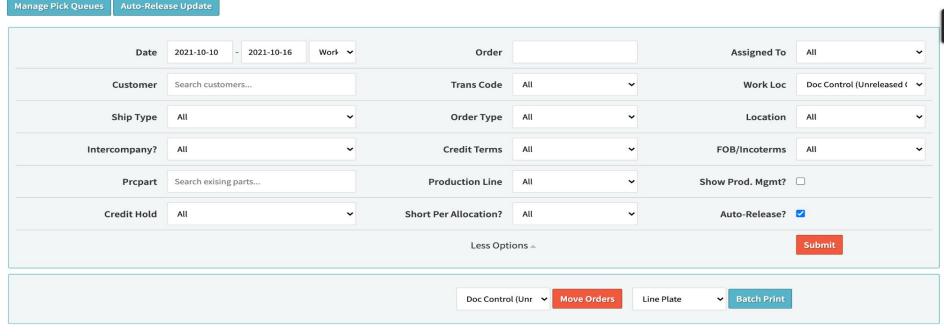
- what orders ship this week?
- what jobs start work this week?

Release based on Qty Avail

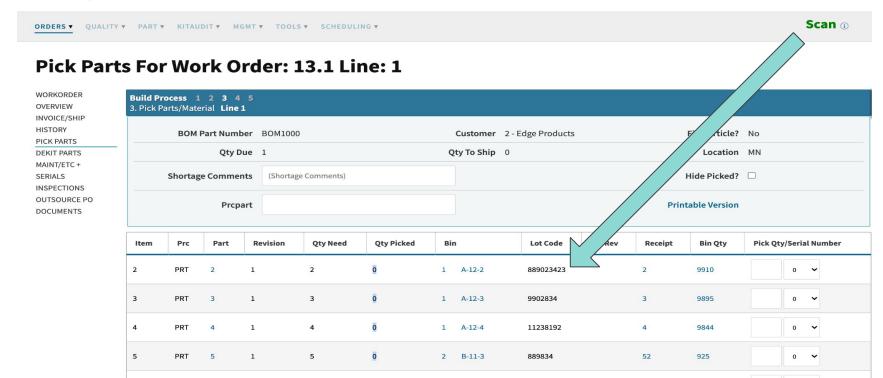


Picking & Kitting - Warehouse > Releasing

Release To Pick








C-11-31

Picking & Kitting



Pick Parts For Work Order: 13.1 Line: 1

WORKORDER
OVERVIEW
INVOICE/SHIP
HISTORY
PICK PARTS
DEKIT PARTS
MAINT/ETC +
SERIALS
INSPECTIONS
OUTSOURCE PO
PART REQUESTS
DOCUMENTS

		1 2 3 terial Lir												
	вом Ра	art Numb	er BOM100	00		Custom	ner 2 - Edg	ge Products	5	Fi	rst Article?	No		
		Qty Di	ie 1			Qty To Sh	nip 0				Location	MN		
SI	hortage	Commen	ts (Shorta	ge Comments)						Hi	de Picked?			
		Prcpa	rt							Printal	ole Version			
Item	Prc	Part	Revision	Qty Need	Qty Picked	Bin		Lot Code	Bin Rev	Receipt	Bin Qty	Pick Qt	y/Serial N	umber
2	PRT	2	1	2	0	1 A-12-2	2 8	389023423		2	9910		0 ~	
3	PRT	3	1	3	Ō	1 A-12-3	3 9	9902834		3	9895		0 ~	
4	PRT	4	1	4	0	1 A-12-4	4 1	1238192		4	9844		0 🗸	

Picking & Kitting - Questions?

Time Tracking

Logging Into Jobs

Starting/Stopping Work

Part Requests

PO#	18238	Revision	Rev2		
Part Desc					
Comment				Order-Line	7.1 Line: 1
Tech Comment					
Qty	10				
ESTIMATED LABOR PLA	N PER PART				
1. Doc Control (Unreleased Orders)			No Operations Specified		
2. Warehouse			No Operations Specified		
3. Production			# Operations: 2		
1. Generic 1 Hour Operation			Repetitions: 1 (60 minutes)		
Set it up					
2. Generic 1 Min Operation			Repetitions: 10 (10 minutes)		
Crimp Wire					
4. Inspection			# Operations: 1		
1. Generic 1 Min Operation			Repetitions: 3 (3 minutes)		

2021-09-29

Prcpart

2000

Work Start Date

Customer Vance Refrigeration

Dock Date

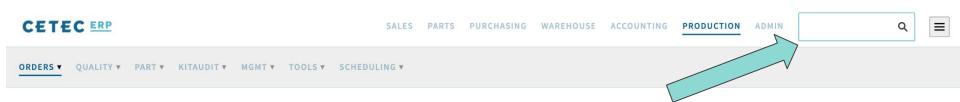
2021-09-29

Dock Date	2021-09-29	Work Start Date	2021-09-29	Prcpart	2000		
PO #	18238	Revision	Rev2				
Part Desc							
Comment				Order-Line	7.1 Line: 1		
Tech Comment							
Qty 10							
ESTIMATED LABOR PLAN	N PER PART						
1. Doc Control (Unreleased Orders)			No Operations Specified				
2. Warehouse			No Operations Specified				
3. Production			# Operations: 2				
1. Generic 1 Hour Operation			Repetitions: 1 (60 minutes)				
Set it up							
2. Generic 1 Min Operation			Repetitions: 10 (10 minutes)				
Crimp Wire							
4. Inspection			# Operations: 1				
1. Generic 1 Min Operation			Repetitions: 3 (3 minutes)				

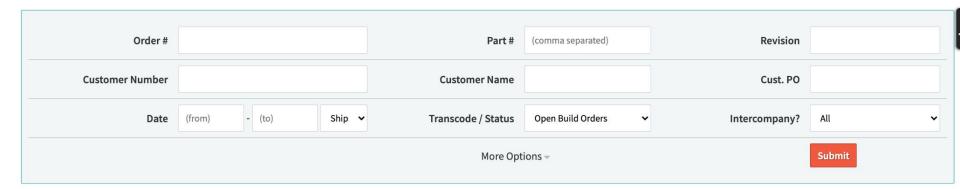
Customer Vance Refrigeration



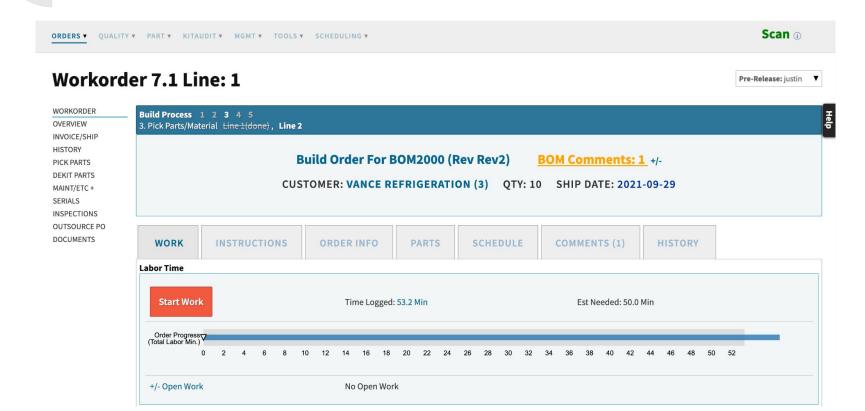
Time Tracking - Logging Into Jobs



Production Order List



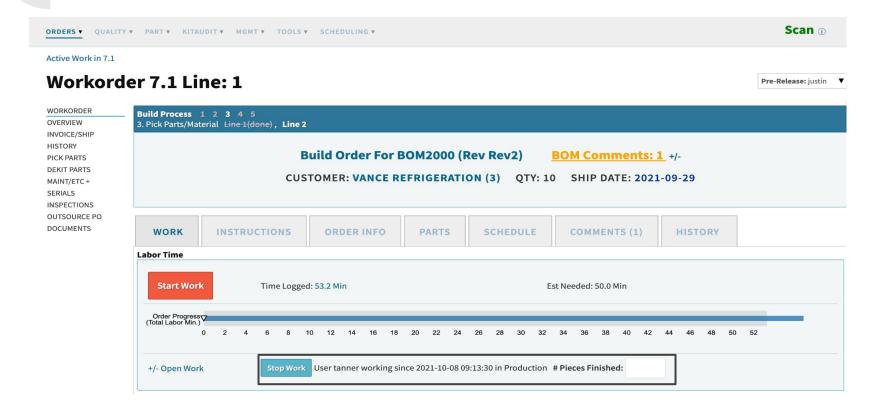
Time Tracking - Start/Stop Work



Customer Vance Refrigeration	1					
Dock Date	2021-09-29	Work Start Date	2021-09-29	Prcpart	2000	
PO#	18238	Revision	Rev2			
Part Desc						
Comment				Order-Line	7.1 Line: 1	
Tech Comment						
Qty	10					
ESTIMATED LABOR PLAN PER PART						
1. Doc Control (Unreleased Orc	ders)	No	Operations Specified			
2. Warehouse		No	Operations Specified			

Operations: 2 3. Production 1. Generic 1 Hour Operation Repetitions: 1 (60 minutes) Set it up Repetitions: 10 (10 minutes) 2. Generic 1 Min Operation Crimp Wire # Operations: 1 4. Inspection 1. Generic 1 Min Operation Repetitions: 3 (3 minutes)

Time Tracking - Start/Stop Work



Customer Vance Refrigeration	1					
Dock Date	2021-09-29	Work Start Date	2021-09-29	Prcpart	2000	
PO#	18238	Revision	Rev2			
Part Desc						
Comment				Order-Line	7.1 Line: 1	
Tech Comment						
Qty	10					
ESTIMATED LABOR PLAN PER PART						
1. Doc Control (Unreleased Orc	ders)	No	Operations Specified			
2. Warehouse		No	Operations Specified			

Operations: 2 3. Production 1. Generic 1 Hour Operation Repetitions: 1 (60 minutes) Set it up Repetitions: 10 (10 minutes) 2. Generic 1 Min Operation Crimp Wire # Operations: 1 4. Inspection 1. Generic 1 Min Operation Repetitions: 3 (3 minutes)

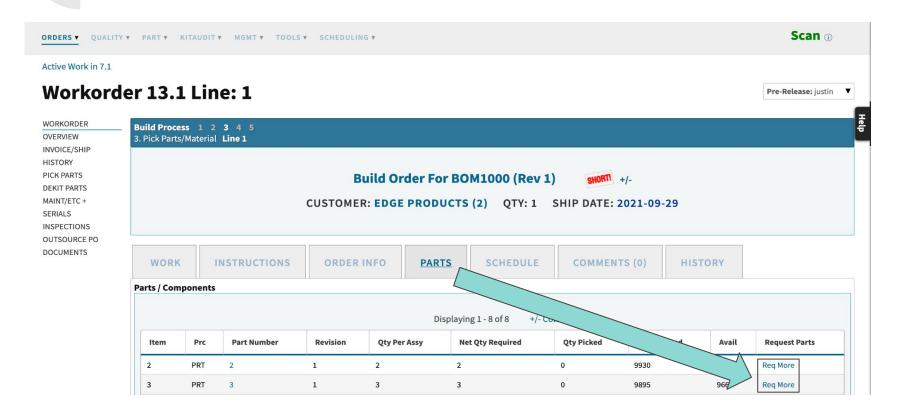
Time Tracking - Questions?

Best Practice?

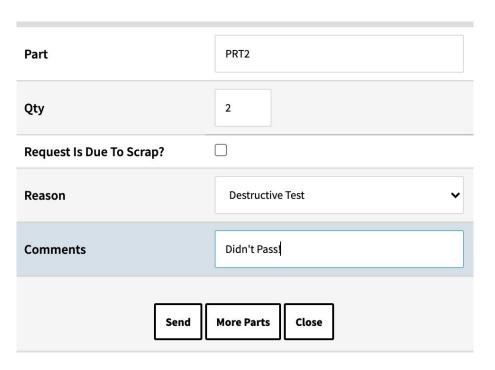
Suggestions?

Niche Scenarios?

Part Requests



Part Requests



Open Part Requests get sent to a queue:

Production > Part > Part Requests

Kiosk Mode!

When this user is logged in (say, at a Kiosk on the shop floor), new barcode work tracking abilities are unlocked.

At such a kiosk, from the home screen of Cetec (or <u>any</u> work order screen), any employee at your company may approach the kiosk, scan their user barcoded badge, and then scan a work location operation barcode on the work order traveler, and work will start on that work order (scan the work location/operation again to stop work).

Kiosk Mode! - User Set Up

Create Barcode Badge for each user



Kiosk Mode Enabled?

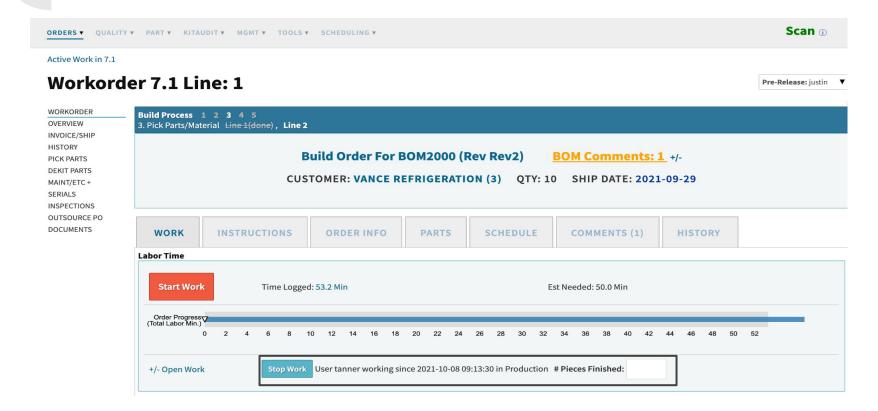




Dock Date	2021-09-29	Work Start Date	2021-09-29	Prcpart	2000
PO #	18238	Revision	Rev2		
Part Desc					
Comment				Order-Line	7.1 Line: 1
Tech Comment					I I II
Qty	10				

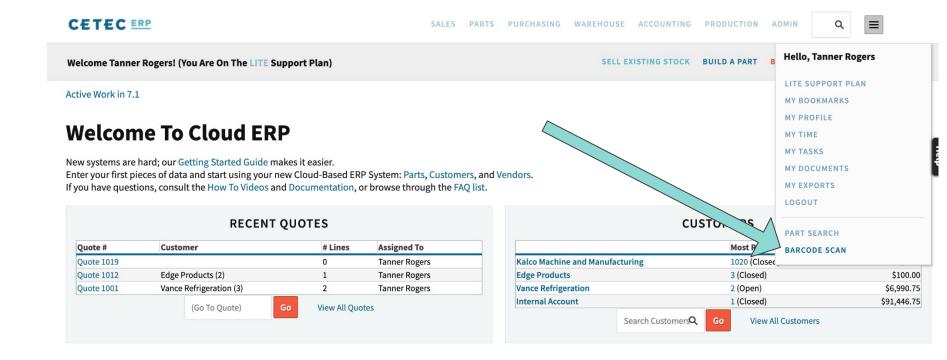
3. Production #O	Operations Specified Operations: 2	
	Operations: 2	
1. Generic 1 Hour Operation Rep		
	epetitions: 1 (60 minutes)	Scan Me!!!!
Set it up		Scan Me!!!!
2. Generic 1 Min Operation Rep	epetitions: 10 (10 minutes)	Scan Me!!!!
Crimp Wire		
4. Inspection # O	Operations: 1	
1. Generic 1 Min Operation Rep	epetitions: 3 (3 minutes)	Scan Me!!!!

Kiosk Mode! - Start/Stop Work



Kiosk Mode! - Questions?







Generic Barcode Scan



Final Questions?